Instituto de Cardiología y Cirugía Cardiovascular FUNDACIÓN FAVALORO



Buenos Aires - Argentina

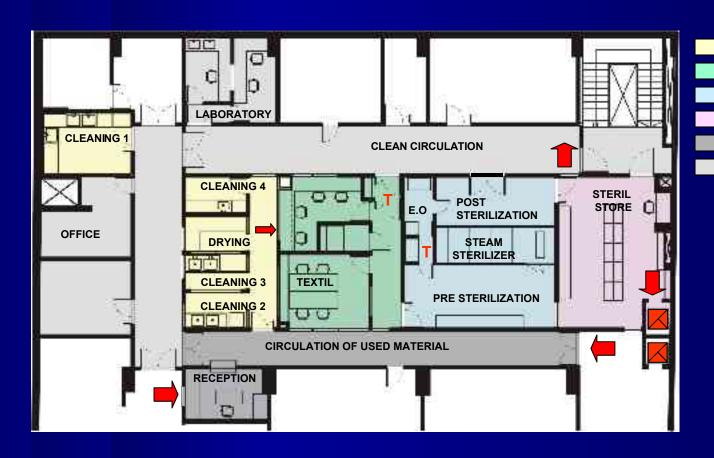
CLEANING, DECONTAMINATION AND DISINFECTION

THE FAVALORO FOUNDATION: AN EXAMPLE IN ARGENTINA

HELGA G. SAGER DE AGOSTINI



STERILIZATION - LAYOUT



CLEANING
PACKAGING
STERILIZATION
RELEASE AND STORAGE
RECEPTION OF USED







Access to

- Preparation
- Packaging
- Sterilization



DECONTAMINATION AND PREPARATION FOR RECOLLECTION





1.PREPARATION FOR DECONTAMINATION



Step:

- Adequate clothing
- Cleaning technique
- Control
- Hygienic condition

Documentation:

- Registration of cleaning
- Signature of the responsible technician

Instruction:

- Of the manufacturer
- Of use for the patient
- •Hygienic norms of the institution

Requirements of human resources:

Trained personnel (sterilization technicians)

2.REGISTRATION AND TRANSPORT



Step:

- Careful management of each device
- Visual integrity control
- Classification of devices

Documentation:

- Registration:
 - *Reception
 - *Integrity
 - *Remarks

Instructions:


- Proceeding instructions of C.S.S.
- Infection control regulations

Requirements of human resources:

- Trained personnel (sterilization technicians)
- Continuing education about hospital infections



REGISTRATION AND TRANSPORTATION













RECEPTION DOWNSTAIRS AND DISTRIBUTION TO THE CORRESPONDENT WASHING SECTOR











3. MANUAL CLEANING AND DISINFECTION



Steps:

- Preparation of cleaning solution
- Disensambling of devices
- Use of washing ensambles

Documentation:

- Trazability registration in the form
- Registration in work sheets
- •Registration of discarted devices www.f

Instructions:

- Proceeding instructions of C.S.S.
- •Instructions of the manufacturer

Requirements of human resources:

- Trained personnel (sterilisation technicians)
- •Continuing education for the pharmacist specialised in sterilisation and technicians



WASHING SECTOR 1





WASHING SECTOR 1





ENTRANCE TO WASHING TO 2, 3, 4 AND DRYING









www.fundacionfavaloro.org

SOME DEVICES OF REUSE













WASHING SECTOR 3













TECHNICIAN RINSING A DEVICE





4.MECHANICAL CLEANING AND DISINFECTION



Steps:

- Selection of the device being treated
- Selection of the program
- Registration

Documentation:

- Trazability registration
- Registration in work sheet
- Registration of device discart

Instructions:

- Use described in Procedure Manual
- Manufacturer instructions
- Registration of service

Requirements of human resources:

- Trained personal (sterilisation technicians)
- Permanent education by pharmacist specialised in sterilisation

MECHANICAL CLEANING AND DISINFECTION IN SECTOR 2









CONTROL BY STF LOAD CHECK (5) **INDICATOR**











DRYING BY FILTER STERILIZED AIR









FUNCTIONAL CONTROL OF NEBULIZER



www.fundacionfavaloro.org









MANUAL AND CABINET DRYING







HIGH LEVEL DISINFECTION IN SECTOR 4











HIGH LEVEL DISINFECTION



REQUISITS:

- CONTROL OF INTEGRITY
- CLEANING WITH THE PREPARED SOLUTION,
- BRUSHING AND RINSING
- DRYING WITH STERILFILTERED AIR
- INMERSION IN THE HIGH LEVEL DISINFECTANT, ASSURING THE SOLUTION CONTACTS WITH ALL SURFACES.
- RINSE WITH STERILE WATER, DRY WITH STERILE AIR
- AND FINALLY COVER WITH A STERILE TUBE



ULTRASOUND CLEANING IN SECTOR 4















www.fundacionfavaloro.org



WASHING SECTOR 5













WASHING SECTOR 5









www.fundacionfavaloro.org

INSTRUMENTS















WASHING SECTOR 5









CARRIAGE FOR TRANSPORTING DEVICES USED IN THE SURGICAL SUITE







VISUAL INSPECTION





5.FUNCTIONALITY CONTROL

Step:

- Check of correct functioning
- Make measures

Documentation:

- Registration of the control realized
- Documenting in work sheets

Instructions:

- Technic of evaluation of functionality
- Manufacturer recomMendations

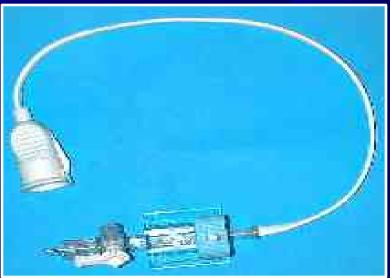
Requirements of human resources:

- Trained personnel (sterilisation technicians)
- Training in the functionality of medical devices



EXAMPLE OF MEASURE







FUNCTIONALITY

We must know:
 Which is the function
 Where it is to be used
 How it functions
 How we may evaluate its functions correctly
 Who uses it must know exactly how to apply it













CLEANING VALIDATION BY BIO LUMINISCENCE ESSAY

















www.fundacionfavaloro.org



THE THREE "R"

REDUCE, REUSE and RECYCLE

The principle of the three "R" is simple:

Don't buy what you won't need and reuse what ever you may use again



Our objetive is to prove we can get quality assurance through

- Responsibility
- Education
- Dedication